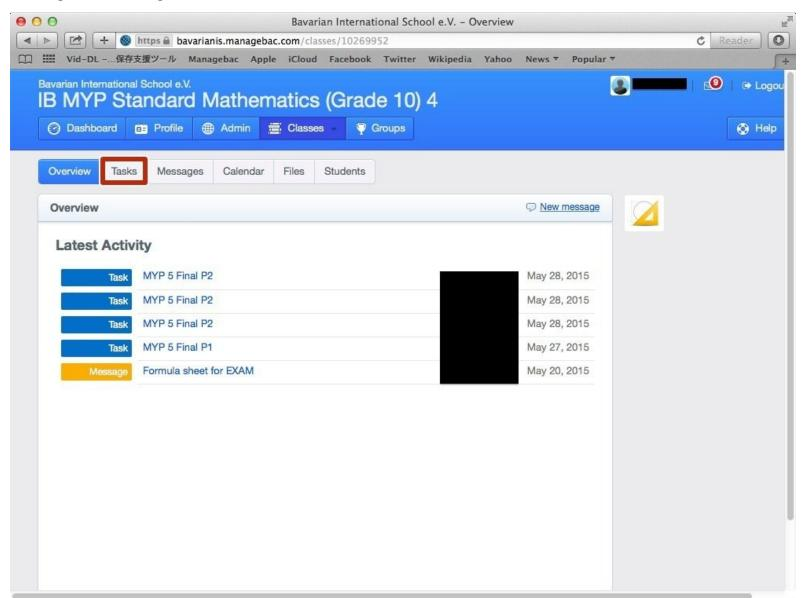
BIS Help Guides

Viewing Tasks on Managebac

Learn how to view your tasks.

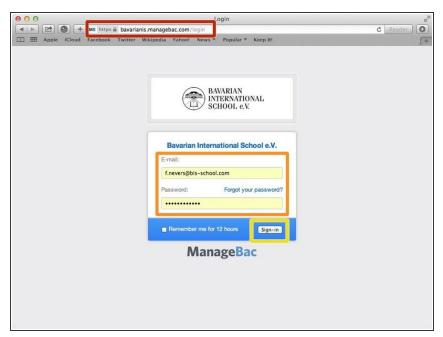
Written By: Mirai



INTRODUCTION

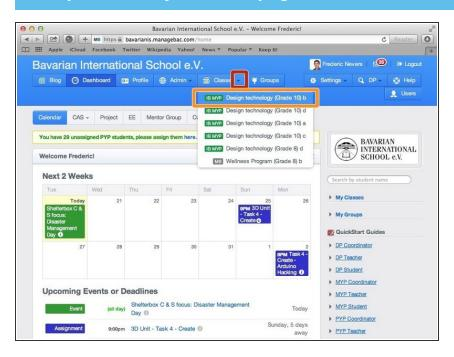
Learn how to view your tasks.

Step 1 — Visit the BIS Managebac page



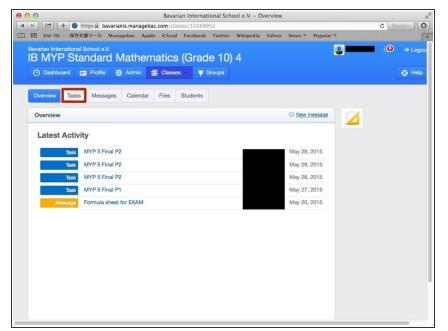
- Visithttps://bavarianis.managebac.com
- Enter your username and password
- Click on 'Sign in'
- If you cannot remember your password, please click on 'Forgot your password'.

Step 2 — Visit your class page



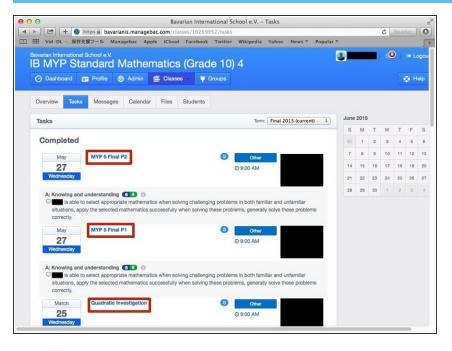
- Click on the arrow pointing down in the 'Classes' tab
- Click on the name of the class you wish to visit the page of

Step 3 — Visit Dashboard



Click on "Tasks" tab.

Step 4 — Check Task



You will see your tasks here.