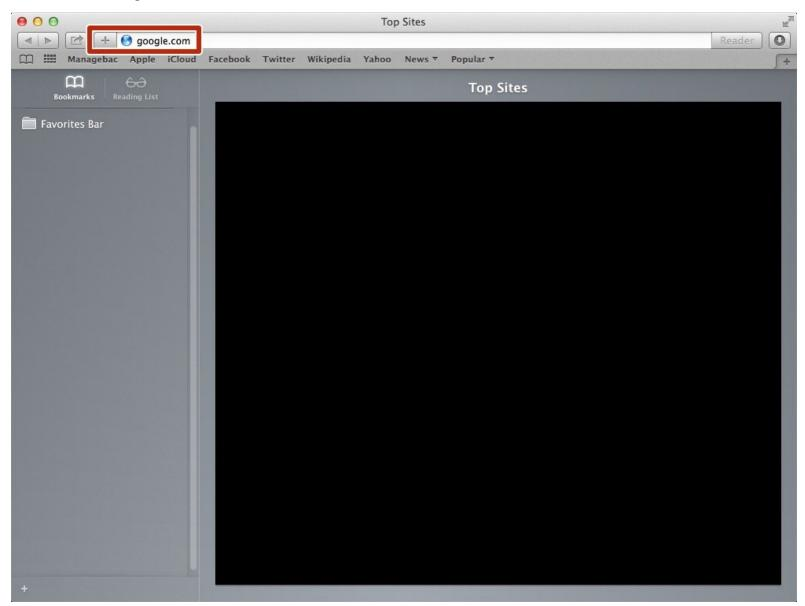
BIS Help Guides

How to Access Google Slide

Learn how to access google slide.

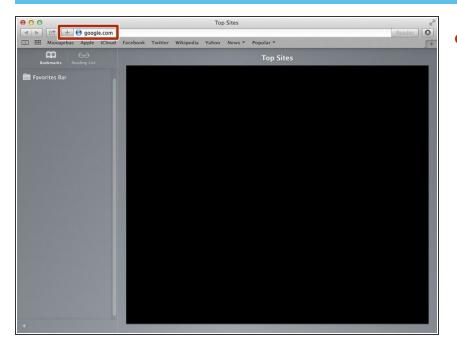
Written By: Mirai



INTRODUCTION

Learn how to access google slide.

Step 1 — How to Access google.com



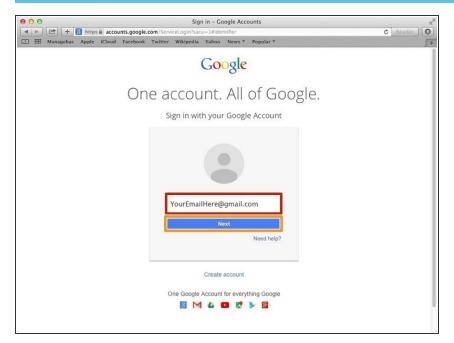
 Type "google.com" in the address bar to go to the google website

Step 2 — Finding The Sign In Button



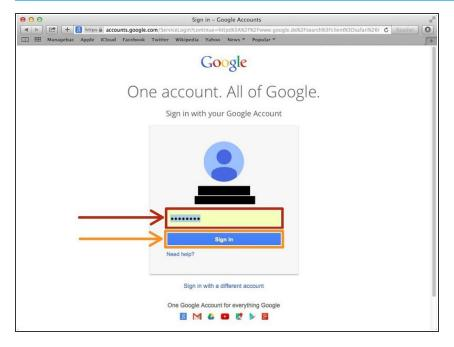
 Click on the "Sign In" button to sign in your google account

Step 3 — **Entering Your Email**



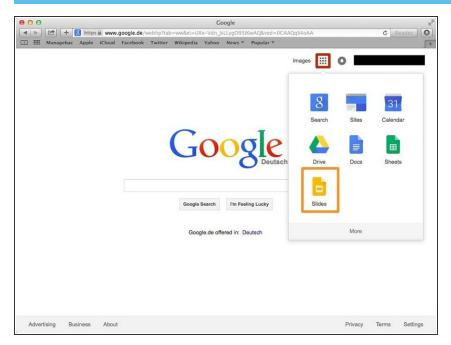
- Type your email address into this box
- Click on the blue "Next" button

Step 4 — Entering In Your Password



- Type your password into this box
- Click on the blue "Sign In" button

Step 5 — Opening Google Slides



- Click on this button to open a menu of options
- Click on the "Slides" button